Session Name: 21 - ForkPipe 4-23-2024 1-24PM

 Date Created:
 4/23/24, 1:17:46PM
 Active Participants:
 54 of 71

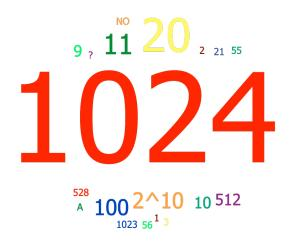
 Average Score:
 38.15%
 Questions:
 5

Results by Question

1. Please do Question 1 which is displayed on the screen in class. (Short Answer)

	Responses	
	Percent	Count
1024 (<i>c</i>)	37.04%	20
20	12.96%	7
11	7.41%	4
100	5.56%	3
2^10(c)	5.56%	3
10	3.7%	2
512	3.7%	2
9	3.7%	2
1	1.85%	1
1023	1.85%	1
2	1.85%	1
21	1.85%	1
3	1.85%	1
528	1.85%	1
55	1.85%	1
56	1.85%	1
?	1.85%	1
А	1.85%	1
NO	1.85%	1
Totals	100%	54

Keyword(s):	1024;2^10
Keyword Matches:	23



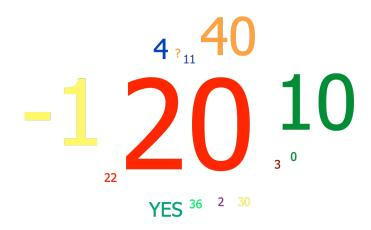
2. Please do Question 2 which is displayed on the screen in class. (Short Answer)

	Responses	
	Percent	Count
20 (c)	27.78%	15
-1	20.37%	11
10	16.67%	9
40	11.11%	6
4	5.56%	3
YES	3.7%	2
0	1.85%	1
11	1.85%	1
2	1.85%	1
22	1.85%	1

3	1.85%	1
30	1.85%	1
36	1.85%	1
?	1.85%	1
Totals	100%	54

 Keyword(s):
 20

 Keyword Matches:
 15



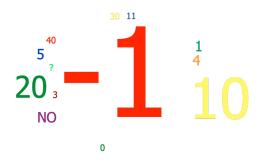
3. Please do Question 3 which is displayed on the screen in class. (Short Answer)

	Responses	
	Percent	Count
-1	44.23%	23
10	19.23%	10

20 (c)	9.62%	5
1	3.85%	2
4	3.85%	2
5	3.85%	2
NO	3.85%	2
0	1.92%	1
11	1.92%	1
3	1.92%	1
30	1.92%	1
40	1.92%	1
?	1.92%	1
Totals	100%	52

 Keyword(s):
 20

 Keyword Matches:
 5



	Responses	
	Percent	Count
-1 (c)	55.77%	29
10	15.38%	8
1	5.77%	3
20	5.77%	3
2	3.85%	2
4	3.85%	2
YES	3.85%	2
11	1.92%	1
19	1.92%	1
?	1.92%	1
Totals	100%	52

4. Please do Question 4 which is displayed on the screen in class. (Short Answer)

Keyword(s):	-1
Keyword Matches:	29



	Responses	
	Percent	Count
YES (c)	60%	30
NO	26%	13
-1	4%	2
11	2%	1
?	2%	1
SURE	2%	1
Y (c)	2%	1
YES. PARENT DOES NOT WAIT	2%	1
Totals	100%	50

5. Please do Question 5 which is displayed on the screen in class. (Short Answer)

Keyword(s):	Y;Yes;T;True
Keyword Matches:	31



