Session Name: 20 - Process-Fun 4-16-2024 1-29PM

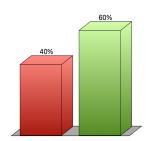
Date Created: 4/16/24, 1:21:47PM **Active Participants:** 62 of 71

Average Score: 56.84% Questions:

Results by Question

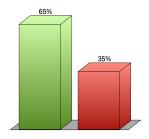
 ${\bf 1.\,Please\,\,do\,\,Question\,\,1\,\,which\,\,is\,\,displayed\,\,on\,\,the\,\,screen\,\,in\,\,class.\,\,(True\,/\,\,False)}$

	Responses	
	Percent	Count
True	40.32%	25
False (c)	59.68%	37
Totals	100%	62



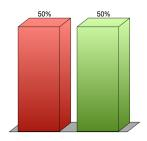
2. Please do Question 2 which is displayed on the screen in class. (True / False)

	Responses	
	Percent	Count
True (c)	64.52%	40
False	35.48%	22
Totals	100%	62



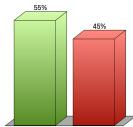
3. Please do Question 3 which is displayed on the screen in class. (True / False) $\,$

	Responses	
	Percent	Count
True	50%	31
False (c)	50%	31
Totals	100%	62



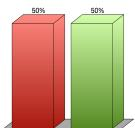
4. Please do Question 4 which is displayed on the screen in class. (True / False) $\,$

	Responses	
	Percent	Count
True (c)	54.84%	34
False	45.16%	28
Totals	100%	62



${\bf 5.\,Please\,\,do\,\,Question\,\,5\,\,which\,\,is\,\,displayed\,\,on\,\,the\,\,screen\,\,in\,\,class.\,\,(True\,/\,\,False)}$

	Responses		
	Percent	Count	
True	50%	31	
False (c)	50%	31	
Totals	100%	62	_



$\textbf{6. Please do Question 6 which is displayed on the screen in class.} \ (\textbf{True} \, / \, \textbf{False})$

	Responses	
	Percent	Count
True (c)	71.67%	43
False	28.33%	17
Totals	100%	60
Totals	100%	60

