Session Name: 20 - Process-Fun 4-21-2022 11-07 AM

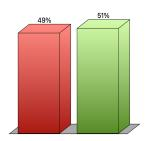
 Date Created:
 4/21/22, 10:40:04 AM
 Active Participants:
 45 of 58

 Average Score:
 52.96%
 Questions:
 6

## **Results by Question**

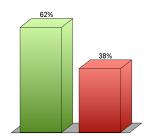
 $\textbf{1. Please do Question 1 which is displayed on the screen in class.} \ (True \, / \, False)$ 

	Responses	
	Percent	Count
True	48.89%	22
False (c)	51.11%	23
Totals	100%	45



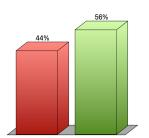
2. Please do Question 2 which is displayed on the screen in class. (True / False)

	Responses	
	Percent	Count
True ( c )	62.22%	28
False	37.78%	17
Totals	100%	45
Totals	100%	45



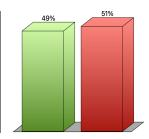
3. Please do Question 3 which is displayed on the screen in class. (True / False)  $\,$ 

Responses	
Percent	Count
44.44%	20
55.56%	25
100%	45
	Percent 44.44% 55.56%



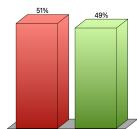
4. Please do Question 4 which is displayed on the screen in class. (True / False)

	Responses	
	Percent	Count
True ( c )	48.89%	22
False	51.11%	23
Totals	100%	45



## ${\bf 5.\,Please\,\,do\,\,Question\,\,5\,\,which\,\,is\,\,displayed\,\,on\,\,the\,\,screen\,\,in\,\,class.\,\,(True\,/\,\,False)}$

	Responses	
	Percent	Count
True	51.11%	23
False (c)	48.89%	22
Totals	100%	45



## $\textbf{6. Please do Question 6 which is displayed on the screen in class.} \ (\textbf{True} \, / \, \textbf{False})$

	Responses	
	Percent	Count
True ( c )	60%	27
False	40%	18
Totals	100%	45

