Session Name: 16 - ForkWait 4-2-2024 1-42 PM

Date Created: 4/2/24, 1:35:11 PM **Active Participants:** 51 of 71

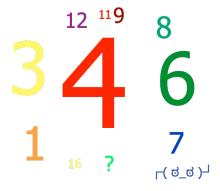
Average Score: 32.11% **Questions:** 5

Results by Question

 ${\bf 1.\, Please\,\, do\,\, Question\,\, 1\,\, which\,\, is\,\, displayed\,\, on\,\, the\,\, screen\,\, in\,\, class.\,\, (Short\,\, Answer)}$

	Responses	
	Percent	Count
4	28%	14
3	16%	8
6	16%	8
1	10%	5
7	6%	3
8(c)	6%	3
12	4%	2
9	4%	2
?	4%	2
11	2%	1
16	2%	1
⊢(ಠ_ಠ)ᆜ	2%	1
Totals	100%	50

Keyword(s): 8 **Keyword Matches:** 3




2. Please do Question 2 which is displayed on the screen in class. (Short Answer)

	Responses	
	Percent	Count
D	30%	15
A	16%	8
G(c)	16%	8
В	10%	5
Н	10%	5
C	8%	4

BDFH	2%	1
BDG	2%	1
BE	2%	1
F	2%	1
F, G	2%	1
Totals	100%	50

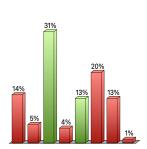
Keyword(s): G **Keyword Matches**: 8



 ${\bf 3.\,Please\,\,do\,\,Question\,\,3\,\,which\,\,is\,\,displayed\,\,on\,\,the\,\,screen\,\,in\,\,class.\,\,(Multiple\,\,Choice\,\,-\,\,Multiple\,\,Response)}$

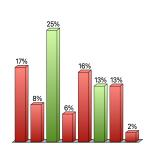
Responses	
Percent	Count

A	13.54%	13
В	5.21%	5
C(c)	31.25%	30
D	4.17%	4
$\mathrm{E}\left(c\right)$	12.5%	12
F	19.79%	19
G	12.5%	12
Н	1.04%	1
Totals	100%	96



${\bf 4. \, Please \, do \, Question \, 4 \, which \, is \, displayed \, on \, the \, screen \, in \, class. \, (Multiple \, Choice \, {\bf -Multiple \, Response})}$

	Responses	
	Percent	Count
A	16.84%	16
В	8.42%	8
C(c)	25.26%	24
D	6.32%	6
E	15.79%	15
F(c)	12.63%	12
G	12.63%	12
Н	2.11%	2
Totals	100%	95



${\bf 5.\,Please\,\,do\,\,Question\,\,5\,\,which\,\,is\,\,displayed\,\,on\,\,the\,\,screen\,\,in\,\,class.\,\,(Multiple\,\,Choice\,\,-\,\,Multiple\,\,Response)}$

	Responses	
	Percent	Count
A	6.25%	6

В	5.21%	5
C(c)	21.88%	21
D	17.71%	17
E	3.13%	3
F	3.13%	3
G	20.83%	20
H(c)	21.88%	21
Totals	100%	96

