Session Name: 16 - ForkWait 4-5-2022 11-06 AM

 Date Created:
 4/5/22, 10:26:58 AM
 Active Participants:
 47 of 60


 Average Score:
 30.59%
 Questions:
 5

Results by Question

 ${\bf 1.\, Please\,\, do\,\, Question\,\, 1\,\, which\,\, is\,\, displayed\,\, on\,\, the\,\, screen\,\, in\,\, class.\,\, (Short\,\, Answer)}$

	Responses	
	Percent	Count
8(c)	30.43%	14
4	21.74%	10
3	10.87%	5
6	6.52%	3
FRED	6.52%	3
3!	4.35%	2
10	2.17%	1
12	2.17%	1
14	2.17%	1
16	2.17%	1
20	2.17%	1
27	2.17%	1
5	2.17%	1
7	2.17%	1
9	2.17%	1
Totals	100%	46

Keyword(s): 8 **Keyword Matches:** 14



2. Please do Question 2 which is displayed on the screen in class. (Short Answer)

	Responses	
	Percent	Count
D	26.09%	12
G(c)	15.22%	7
Н	13.04%	6
E	10.87%	5
В	8.7%	4
A	6.52%	3

C	6.52%	3
F	6.52%	3
FRED	4.35%	2
0XFREDBEEF	2.17%	1
Totals	100%	46

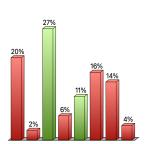
Keyword(s): G **Keyword Matches:** 7



 ${\bf 3.\,Please\,\,do\,\,Question\,\,3\,\,which\,\,is\,\,displayed\,\,on\,\,the\,\,screen\,\,in\,\,class.\,\,(Multiple\,\,Choice\,\,-\,\,Multiple\,\,Response)}$

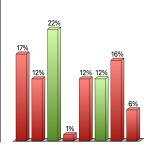
	Responses	
	Percent	Count
A	20%	17

В	2.35%	2
C(c)	27.06%	23
D	5.88%	5
E(c)	10.59%	9
F	16.47%	14
G	14.12%	12
Н	3.53%	3
Totals	100%	85



${\bf 4. \, Please \, do \, Question \, 4 \, which \, is \, displayed \, on \, the \, screen \, in \, class. \, (Multiple \, Choice \, {\bf -Multiple \, Response})}$

	Responses	
	Percent	Count
A	17.28%	14
В	12.35%	10
C(c)	22.22%	18
D	1.23%	1
E	12.35%	10
F(c)	12.35%	10
G	16.05%	13
Н	6.17%	5
Totals	100%	81



${\bf 5.\,Please\,\,do\,\,Question\,\,5\,\,which\,\,is\,\,displayed\,\,on\,\,the\,\,screen\,\,in\,\,class.\,\,(Multiple\,\,Choice\,\,-\,\,Multiple\,\,Response)}$

	Responses	
	Percent	Count
A	8.64%	7
В	2.47%	2

C(c)	19.75%	16
D	20.99%	17
E	4.94%	4
F	6.17%	5
G	14.81%	12
H(c)	22.22%	18
Totals	100%	81

